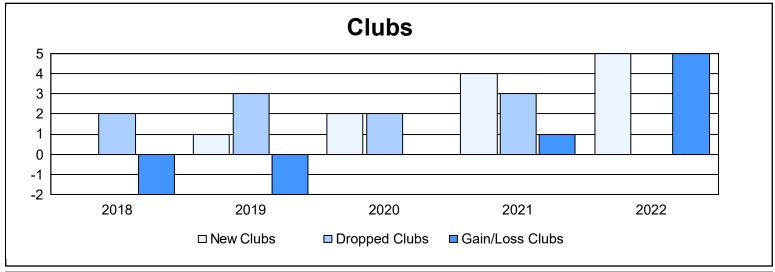
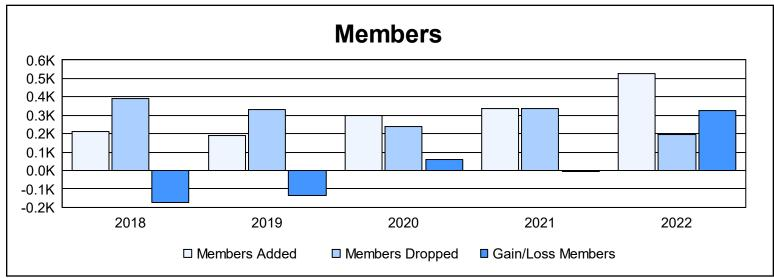
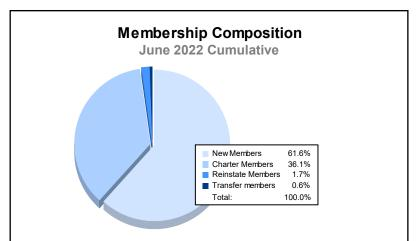
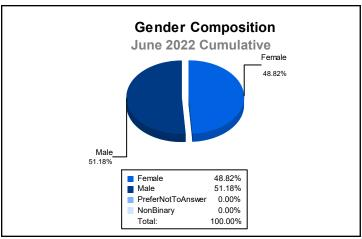
District 4 C4 As of June 2022 Cumulative

Year	New Clubs	Dropped Clubs	Gain/ Loss Clubs	New Members	Charter Members	Reinstate Members	Transfer Members	Total Member Added	Total Members Dropped	Gain/ Loss Members
2017-2018	0	2	-2	194	10	5	4	213	389	-176
2018-2019	1	3	-2	147	37	6	2	192	329	-137
2019-2020	2	2	0	220	58	1	17	296	239	57
2020-2021	4	3	1	176	135	15	8	334	337	-3
2021-2022	5	0	5	323	189	9	3	524	198	326
Average	2	2	0	212	86	7	7	312	298	13









MBR0065 Page 2 of 2 6/8/2023 7:56:24AM